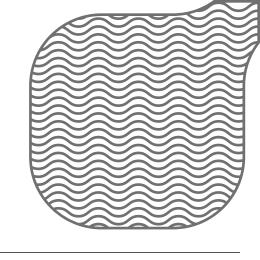
UltiMaker ABS-CF Method

Technical data sheet



General overview

Chemical composition Key features	Acrylonitrile butadiene styrene Carbon fiber Print high performance carbon fiber reinforced ABS parts on Method and Method XL printers with full reliability
Applications Non-suitable for	Consistent and repeatable carbon fiber reinforced ABS prototypes, tools and parts Food contact and in vivo applications. Applications where the printed part is exposed to temperatures higher than 102°C

Filament specifications

	Method (standard)	Value
Diameter	-	1.75 +/- 0.05 mm
Max. roundness deviation	-	0.05 mm
Net filament weight	-	500 g
Filament length	-	~189 m

Color information

Color	
Black	

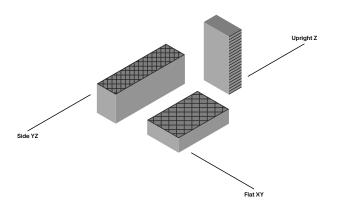
Color code RAL 9005

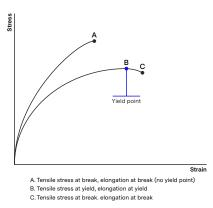


Mechanical properties

All samples where 3D printed, see notes section.

	Test Method	Typical value XY (flat)	Typical value YZ (side)	Typical value Z (up)
Tensile (Young's) modulus	ASTM D3039 (1 mm / min)	2204 ± 14 MPa	3244 ± 76 MPa	1906 ± 23 MPa
Tensile stress at yield	ASTM D3039 (5 mm / min)	No yield	No yield	No yield
Tensile stress at break	ASTM D3039 (5 mm / min)	31.3 ± 0.2 MPa	49.9 ± 4.5 MPa	13.6 ± 1.1 MPa
Elongation at yield	ASTM D3039 (5 mm / min)	No yield	No yield	No yield
Elongation at break	ASTM D3039 (5 mm / min)	3.0 ± 0.1 %	3.4 ± 0.1 %	0.8 ± 0.1 %
Flexural modulus	ISO 178 (1 mm / min)	2645 ± 51 MPa	4788 ± 81 MPa	1976 ± 52 MPa
Flexural strength	ISO 178 (5 mm / min)	61.2 ± 1.9 MPa at 3.2 % strain	86.2 ± 1.4 MPa at 2.5 % strain	-
Flexural strain at break	ISO 178 (5 mm / min)	No break (> 0%)	No break (> 0%)	-
Charpy impact strength, notched (at 23 °C)	ISO 179-1 / 1eB (notched)	4.7 ± 0.3 kJ/m ²	$5.2 \pm 0.2 \text{ kJ/m}^2$	-
Izod impact strength, unnotched (at 23 °C)	ASTM D3039 (5 mm / min)	-	-	-
Hardness	ISO 7619-1 (Durometer, Shore D)	68 Shore D	-	_





Print orientation

As the FFF process produces part in a layered structure, mechanical properties of the part vary depending on orientation of the part. In-plane there are differences between walls (following the contours of the part) and infill (layer of 45° lines). These differences can be seen in the the data for XY (printed flat on the build plate - mostly infill) and YZ (printed on its side - mostly walls). Additionally, the upright samples (Z direction) give information on the strength of the interlayer adhesion of the material. Typically the interlayer strength (Z) has the lowest strength in FFF.

Note: All samples are printed with 100% infill - blue lines in the ilustration indicate typical directionality of infill and walls in a printed part.

Tensile properties

Printed parts can yield before they break, where the material is deforming (necking) before it breaks completely. When this is the case, both the yield and break points will be reported. Typical materials that yield before breaking are materials with high toughness like Tough PLA, Nylon and CPE+. If the material simply breaks without yielding, only the break point will be reported. This is the case for brittle materials like PLA and PC Transparant, as well as elastomers (like TPU).

Thermal properties

	Test Method	Typical value
Melt mass-flow rate (MFR)	ISO 1133 (255 °C, 2.16 kg)	9.8 g / 10 min
Heat Deflection(HDT) at 0.455 MPa*	ASTM D648 / B	102°C
Heat Deflection(HDT) at 1.82 MPa	ASTM D648 / A	93°C
Glass transition	ISO 11357 (DSC, 10 °C / min)	107°C
Melting temperature	ISO 11357 (DSC, 10 °C / min)	- (amorphous)

Other properties

	Test Method	Typical value
Specific gravity		
Specific density	ISO 1183-1	1.1

Notes

*3D printing: all samples were printed using a new spool of material loaded in a Method XL printer with solid profiles using fast solid 0.2 profiles. Samples were printed 'one-at-a-time'. Printed samples were conditioned in room temperature for at least 24 h before measuring.

Specimen dimensions (L x W x H):

- Tensile test: 215 x 20 x 4 mm
- Flexural/Vicat/HDT: 80 x 10 x 4 mm
- Charpy: 80 x 10 x 4 mm with printed notch (Type 1eB) and Izod unnotched

Disclaimer

Any technical information or assistance provided herein is given and accepted at your risk, and neither UltiMaker nor its affiliates make any warranty relating to it or because of it. Neither UltiMaker nor its affiliates shall be responsible for the use of this information, or of any product, method or apparatus mentioned, and you must make your own determination of its suitability and completeness for your own use, for the protection of the environment, and for the health and safety of your employees and purchasers of your products. No warranty is made of the merchantability or fitness of any product; and nothing herein waives any of UltiMaker's conditions of sale. Specifications are subject to change without notice.